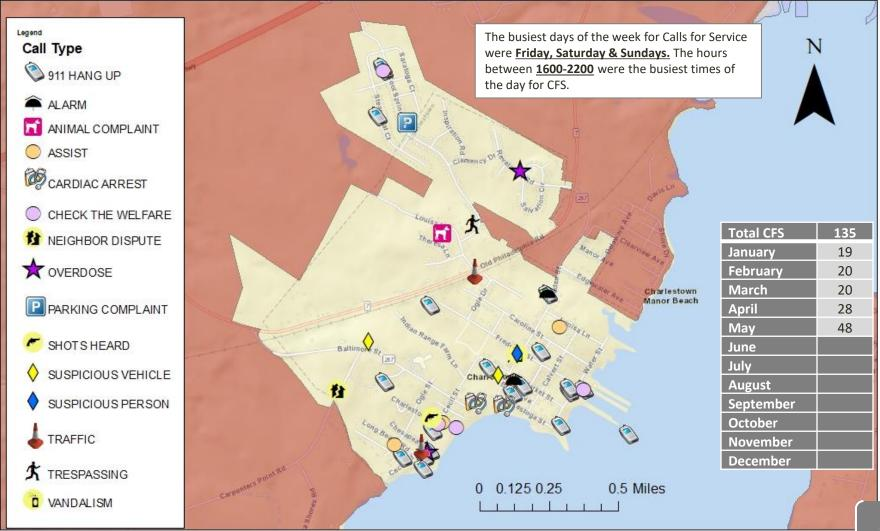


## Charlestown Crime Report May 2023

# Disclaimer

- The following statistics are based on the Cecil County Sheriff's Office (CCSO) Records Management System. Numbers are derived through case coding and geocoding mapping results (approx. 5-7% margin of error). Additionally, the following information is subject to change based upon late reporting, closures, and other unforeseen circumstances.
- Calls for Service (CFS) Include all calls that were dispatched.
  Please note that a CFS may not indicate that a crime has occurred.
- Data in this report range from May 1, 2023 through May 31, 2023.

### Charlestown - Non-Officer Initiated Calls for Service May 2023





Cecil County Sheriff's Office

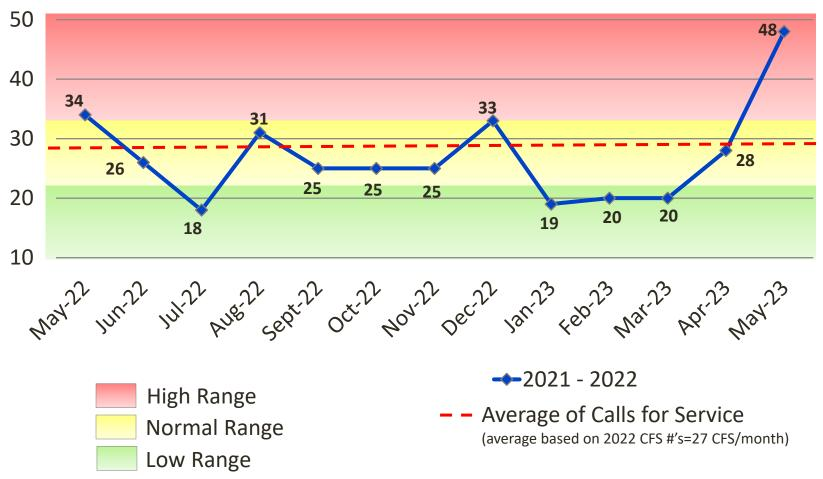
Date Completed: June 12, 2023 Completed By: Jennifer Heitz

### Calls for Service – Town Limits

Total 2023 CFS: 135 (Jan. 2023 - May 2023)

Total 2022 CFS: 138 (Jan. 2022 - May 2022)

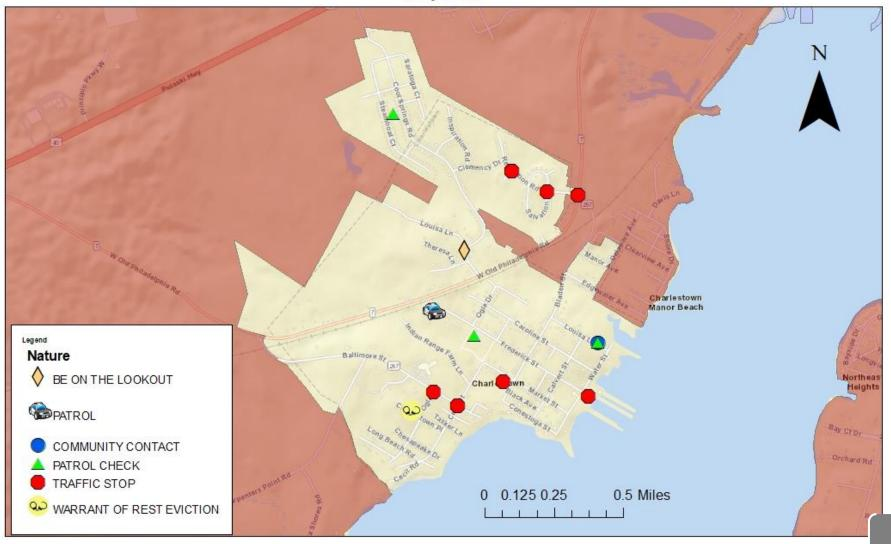
2% decrease in non-officer-initiated calls for service when comparing 2022 YTD to 2023 YTD.



### 2022 - 2023

Includes Calls for Service handled by the Maryland State Police

### Charlestown - Officer Initiated Calls for Service May 2023

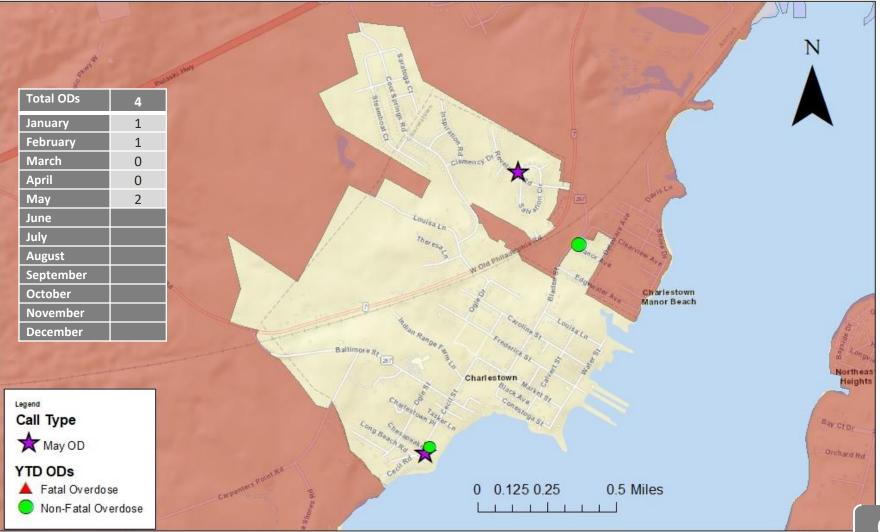




Cecil County Sheriff's Office

Date Completed: June 12, 2023 Completed By: Jennifer Heitz

### Charlestown - Overdoses May 2023





Date Completed: June 12, 2023 Completed By: Jennifer Heitz

Charlestown Patrol 2023	January	February	March	April	May	June	July	August	September	October	November	December	YTD Stats
Administrative		1		1									
Patrol Shifts Approved	10	12	10	12	2								46
Patrol Hours Approved	0	0	0	0	0								0
Patrol Hours Used	10	12	10	10	13								55
Hours Scheduled & Not Covered	0	0	0	0	0								0
Hours for Month w/Overtime Used	0	0	0	0	0								0
# Shifts Operating Radar	0	0	0	0	0								0
Hours of Overtime	0	0	0	0	0								0
Calls for Service	1	1	4	1	7								14
Calls Received/Assist Out of Town	1	0	1	2	5								9
# of Patrol/Property Checks	28	16	32	34	57								167
Traffic Enforcement													
Traffic Citations Issued (Radar)	1	0	0	1	1								3
Traffic Citations Issued (Non-Radar)	0	0	0	0	0								0
Warnings Issued (Radar)	0	0	0	4	0								4
Warnings Issued (Non-Radar)	2	5	9	5	7								28
Repair Orders Issued	0	0	0	0	0								0
Parking Citations	0	0	0	0	0								0
Criminal Warrant/Summons													
District Court Warrants Served	0	0	0	0	0								0
Circuit Court Warrants Served	0	0	0	0	0								0
Total Warrant Attempts	0	0	0	0	0								0
Criminal Summons Served	0	0	0	0	0								0
Civil Process					0								0
Civil Papers Served	0	0	0	0	0								0
Civil Papers Attempted	0	0	0	0	0								0
Arrests													
DUI/DWI Arrest	0	0	0	0	0								0
Traffic Related Arrests	0	0	0	0	0								0
On-View/Criminal Arrest	0	0	0	0									0
Juvenile Arrest	0	0	0	0	0								0
Adult Arrests	0	0	0	0	0								0
Civil Citations													
CDS	0	0	0	0	0								0
Other	0	0	0	0	0								0
Vehicle Storage													
# of Vehicles (Police Storage)	0	0	0	0	0								0
# of Vehicles (Owners Request)	0	0	0	0	0								0
Community Contacts	14	20	40	36	22								132